





## **Features**

- ※ 100~305VAC input range
- ※ Efficiency up to 91%
- X Optional dimming function: 0-10v, PWM, Resistor; Timing
- X IP67 rated; Suitable for Dry, Damp and Wet Locations
- X Protections: SCP, OTP, OVP
- Metal case with full potted for hazardous scenarios
- Surge Protection: L/N-PE: 6KV, L-N 4KV
- ※ 5 years warranty

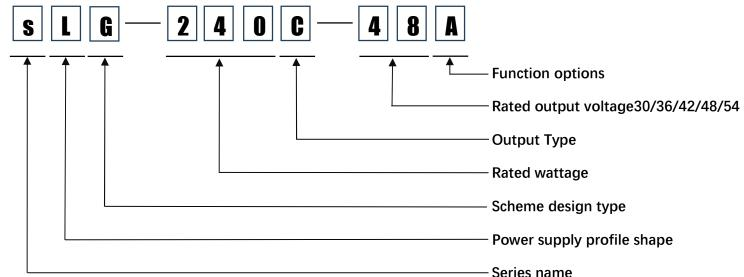
# **Applications**

- ※ Led horticulture light
- **X** Led street light led
- **X** Led stadium light
- ※ Led tunnel light
- X Led highbay light
- X Led searchlight
- **X** Led wall pack
- X Led Wall washe light

### **Description**

SLG-300C-A series is a 300W AC/DC LED driver featuring the constant current mode and high voltage output. SLG-300C-A operates from 90-305VAC and offers models with different rated current ranging between 5000mA and 9000mA. Thanks to the high efficiency up to 91%, with the fanless design, the entire series is able to operate for -40°C ~ +90°C, case temperature under free air convection, The design of metal housing and IP67/IP65 ingress protection level allows this series to fit both indoor and outdoor applications. SLG-300C-A is equipped with various function options, such as dimming methodologies, so as to provide the optimal design flexibility for LED lighting system.

## **Model Encoding**





# **300W** Constant Current Mode LED Driver

# SLG-300C-A series

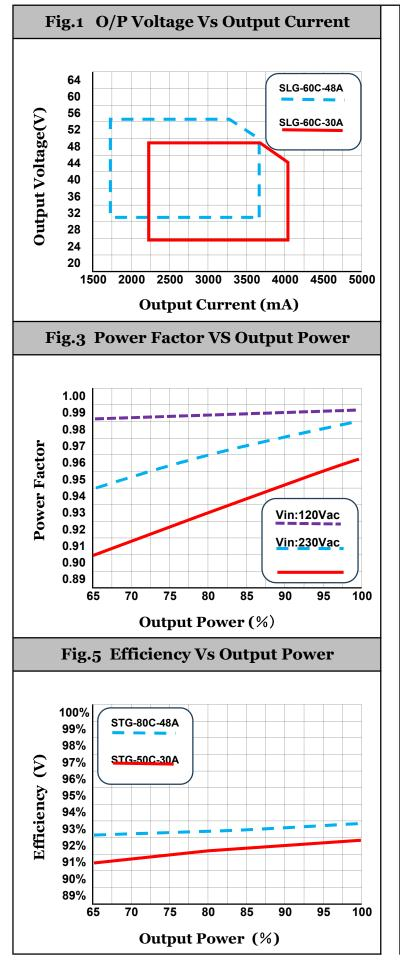
#### **SPECIFICATION**

MODEL		SLG-300C-30A	SLG-300C-36A	SLG-300C-42A	SLG-300C-48A	SLG-300C-54A
	VOLTAGE RANGE	100-305VAC	100-305VAC	100-305VAC	100-305VAC	100-305VAC
	FREQUENCY RANGE	47-63Hz				
	POWER FACTOR	PF≥0.98/100VAC, PF≥0.95/220VAC, PF≥0.92/277VAC @full load				
INPUT	EFFICIENCY	89.00%	89.50%	90.00%	91.00%	92.00%
INPUT	AC CURRENT	3.0A/ 115VAC / 1.5A1 230VAC / 1.2A1277VAC				
	INRUSH CURRENT	25Amax.@Full Load,230VAC,Cold Start				
	CIRCUIT BREAKER	2 units (circuit breaker of type B) / 3 units (circuit breaker of type C) at 230VAC				
	LEAKAGE CURRENT	<0.75mA / 277VAC				
OUTP UT	Output Voltage	24-30VDC	30-36VDC	36-42VDC	42-48VDC	48-54VDC
	Output Current	9A	7.5A	6.4A	5.6A	5A
	Current Accuracy	Less than or equal to 5.0% max. @rated current				
	Line Regulation	±3%				
	Load Regulation	Less than or equal to 5% @Full Load,90-264VAC				
	Hold-up Tine	10Ms Min				
	Ripple & Noise(max)	20% (Dk Dk)				
	Note.2	20% (Pk-Pk)				
PROT	Over Load Protection	Protection type: Auto recovery				
	Over Voltage	Protection type: Auto recovery				
ECTIO	Protection	1 Tote-culoff type. Auto recovery				
N	Short circuit	Protection type: Hiccup, Auto recovery				
	Protection	21.				
	OVER TEMPERATURE	Shut down o/p voltage, recovers automatically after temperature goes down				
ENVIR O NMEN T	WORKING TEMP	Ta=-40°C+60°C(Refer to output load derating curve)				
	MAX. CASE TEMP	Tc=+90°C				
	WORKING HUMIDITY	20~95% RH non-condensing				
	STORAGE TEMP	-25°C+80°C				
	Humidity	20-90%RH				
	Life Time	30000Hrs@Full Load,230VAC,Tc=75℃				
	VIBRATION 10-500Hz,2G10min./1cycle,60min.eachalongX,Y,Zaxes					
	SAFETY STANDARDS	EN61347-1; EN61347-2-13 EN60598-1; EN60598-2-6				
	WITHSTAND VOLTAG	I/P-O/P:3.75KVAC IP-FG:2.0KVAC O/P-FG:1.5KVAC				
	EMC EMISSION EN55015; EN61547				7	
	EMC IMMUNITY	EN61547; EN61000-3-2				
	Harmonic					
EMC	Leakage Current	<0.7 mA(240VAC)				
	Input-Output(V.AC)	Less than or equal to 4MΩ@500VDC				
	Input-FG(V.AC)	Less than or equal to 2MΩ@500VDC				
				n or equal to 2MΩ@500VDC		
OTHE	MTBF	200,000hrs,230Vac, full load, Ta= 25°C (MIL-HDBK-217F)				
RS	DIMENSION	(L) 250mm * (W) 120mm * (H) 53mm				
	PACKING	1.5Kg; 10pcs/18.5Kg; 10.84CUFT				

- \* The start-up time is measured when the machine is started cold. Frequent switching on and off may increase the start-up time.
- \* When the input voltage is low, the output needs to be reduced. Please refer to the static characteristic curve fordetails.
- \* Accuracy: including setting error, linear adjustment rate and load adjustment rate.
- \* Unless otherwise specified, all specifications are measured at 230VAC input, rated load, and 25 °C ambient temperature.
- \* Please refer to "LED module driving method"
- \* The driver is regarded as a component used in combination with the terminal equipment. Because the EMC is affected by the whole device, the terminal equipment manufacturer needs to re-confirm the EMC of the whole device.
- NOTE \* When the maximum temperature point TC of the shell of this series of models is lower than 80 °C, the working life is greater than 50,000 hours
  - \* When the altitude exceeds 2000 meters (6,500 feet), the ambient temperature of the fanless model decreases at a rate of every 3.5 °C 1000m, and the ambient temperature of the fanless model decreases at a rate of every 5C 11000m.
  - \* For any application instructions and IP dustproof and waterproof function installation precautions, please refer to our instruction manual before designing and installing.



#### PERFORMANCE CURVES



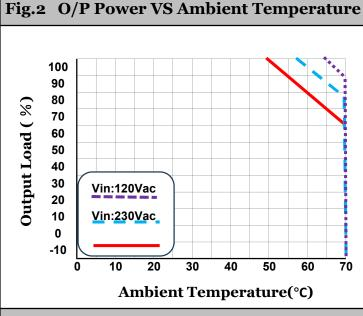
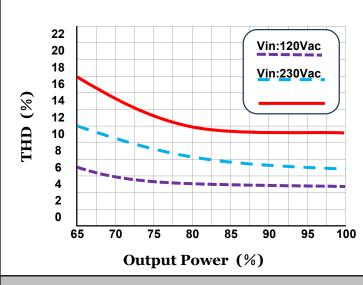
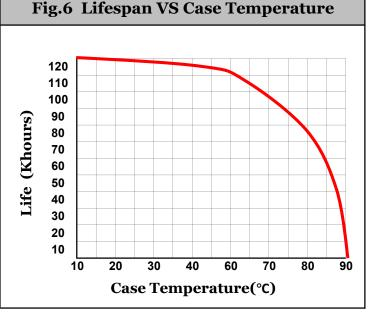


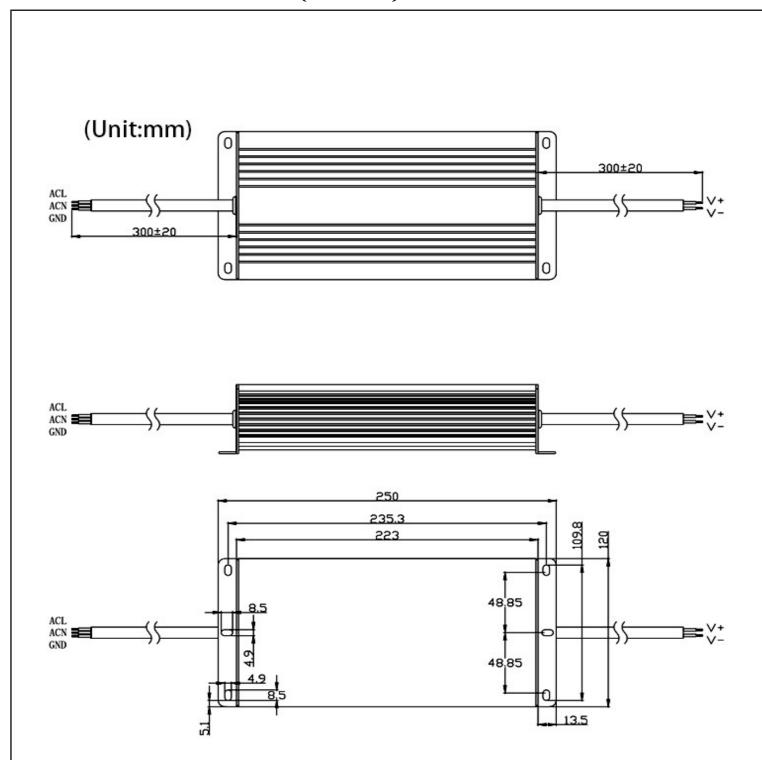
Fig.4 THD VS Output Power







### **MECHANICAL SPECIFICATION(Unit: mm)**



NOTE						
Input Wire	BROWN: L; BLUE: N;					
Input Wife	Global certified wire: SJOW, HO5RN-F/YZW/PNCTF 3*17AWG 105'°C 3*1.0mm, YELLOW&GREEN:					
Output Wire	RED:V+ ;BLACK:V-					
	Global certified wire: SJOW, HO5RN-F/ZW/PNCTF 2*17AWG 105 'C 2*1.0mm					
Grounding wire	YELLOW&GREEN:Ground Wire					



#### PHYSICAL PICTURES OF PRODUTS



#### **PRECATIONS:**

When the dimming cable is not in use, insulate and waterproof it.

It is suitable for transportation by vehicles, ships and airplanes. During transportation,

It should be sheltered, sunscreen and loaded and unloaded in a civilized way.

Product storage shall comply with the provisions of GB3873-83.

Products with a storage period of more than 1 year should be re-inspected and can only be used after qualifying The product complies with the EU RoHS Directive (2011/65/EU) and the European Parliament's amendments 2015/863/EU.